

Military and Aerospace Test Systems

www.finetest.com





























Functional ATE & Power Supply Testers

Military and Aerospace Test Systems
Functional ATE Systems
Power Supply Test Systems
Hi-Pot Test Systems
ESS / Burn-In / Vibration Monitoring Systems
Manual Test Systems
Test Fixtures and ITAs
Box Builds and Sub-Assemblies
Switching and I/O Cards
Custom Cabinets and Accessories

FineTest 1 Industry Drive, Palm Coast, FL 32137 Tel: (386) 569-6189 Fax: (386) 446-0463 email: sales@finetest.com

Functional ATE & Power Supply Test Systems





FineTest 1 Industry Drive, Palm Coast, FL 32137 Tel: (386) 446-0463 Fax: (386) 446-0465 email: sales@finetest.com

Military and Aerospace Test Systems

FineTest Test Systems are used in support of projects for direct Military/Aerospace and subcontractors including the following:

US Air Force US Navy Raytheon Lockheed-Martin Harris **BAE Systems** DRS Technologies GE Aviation Boeing Honeywell Flight Division North Atlantic Industries Motorola Satellite Israel Aircraft Industries Aselsan Sandia National Labs

www.finetest.com

Power Supply Testers



Front view of Tester

Application: Military AC/DC and DC/DC Power Supplies and Sub-Assemblies

Repair and Test Depot

Features: FineSoft on LabWindows CVI platform

2 Testers connected with Ethernet Hub to Dedicated Server


GPIB Test

128 x 8 Bus Matrix System

Turn-key Multiple Testers including:

ATE, Interface Test Adapters (ITAs), and Test Program Software (TPS)





Full front view of Tester without Table

Equipment: Function Generator

Timer Counter

Current Probe

Valhalla Power Meter

8 1/2 Digit Multimeter

3 Phase AC Source 4.5 kVA per Phase

Single Phase AC Source 1.5 kVA

12 Programmable DC Power Supplies

15 Electronic Loads

2 C Size VXI Mainframes for switching

User Selectable High Frequency Filter



Power Supply Testers



Front view of duplicate Tester #2



Tester #2 without Table



Close-Up of Differential and Current Probes



System Calibration ITA

шшш

HHHHH



System Self-Test ITA with Cover open showing wiring

San Antonio Air Logistics Center Kelly AFB, Texas



POWER SUPPLY TEST CENTER

The Advanced Power Supply Tester (APST) is the state-of-the-art system for testing most power supplies and low frequency analog assemblies. The APST is a commercial system produced by FineTest. The tester contains lab quality instrumentation and is programmed using GUI icon based software.





Facilities . . .

The Advanced Power Supply Tester is part of the Airborne/Engine Electronic Software section within the Mission Critical Computer Resources (MCCR) Software Division and it is located in building 178.





Acceptance Test and Training



Power Supply Tester



Full front view of Tester

Application: Military Power Supplies

Engineering & Production Test

Features: Dual Virginia Panel and ARINC front panel interface

FineSoft on NI LabWindows/CVI and TestStand platform

Spectrum Analyzer, Dual 20kW DC Input to UUT

FineTest Dual DC Interface Unit with

High Power Programmable Frequency

AC Insertion to test UUT AC Rejection





Front View showing ARINC Drop Down Interface



Rear View showing side doors open for easy access



Power Supply Tester

continued...



Front view of Tester showing all equipment on pull out shelves





Front view close-up of DC Interface on pullout shelf showing easy access




Acceptance Test and Training



Close-up ARINC Interface



Close-Up ARINC Interface dropped down showing VXI Chassis and Cards (All signals routed trhough Ferrite Cores)



FineTest Dual DC Interface Unit
with High Power Programmable Frequency
AC Insertion to test UUT AC Rejection



Avionics Manual Test Stations



Front view of Avionics Manual Test Station #1

Application: Avionics Manual Test Station

Features: Manual Switches for UUT Digital I/O and Control,

Loads On/Off, Power On/Off,

Multiple Test Point Connections to Scope or DMMs

Computer Communication to UUT, Fixture with Safety Cover





Front view of Stations #1 and #2



Interface Unit is on Slide-Out Shelf, with removable Top and Front Door



DC Monitoring Systems

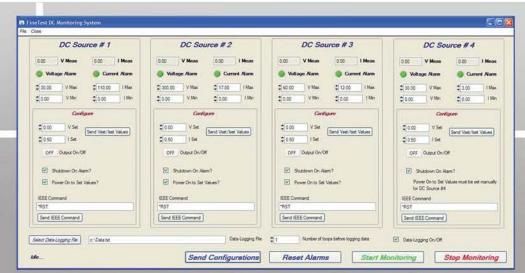


Front view of two DC Monitoring Systems

Application: Military Design Verification Test

Features: Virginia Panel front panel interface

FineTest Monitoring Software



FineTest Software monitors all DC Inputs to UUTs with Data-Logging







Accessory Storage Drawer

Cable Acces in Front for Clip-On Meter

Pull-out Keyboard Shelf for Data Entry



Side Doors for Easy Access



All Cabling through Ferrite Cores to minimize noise



Power Distribution DVT Tester



Front view of Design Verification Tester

Application: 100 Output Power Distribution Test

Features: Drop-Down Virginia Panel front panel interface

FineSoft on LabWindows CVI platform

CAN communications

100x1 High Power Electronic Load Mux





Acceptance Test and Training



Three Duplicate Testers for Production Test



Power Distribution DVT Tester

continued...



View of left-side door open showing Resistive Load Banks

Features: Minimum Resistive Load for all outputs during multiplex testing of each output with electronic load



Side door access for easy maintenance/repair



View of right-side door open showing Load Mux and Control Relays

Features: 100x1 High Power Load Mux

Easy Debug/Maintenance/Repair including:

Drop-Down Virginia Panel Interface

Pull-out sliding shelves for Interface Units

All wires labeled and Relays with LEDs indicators





Front view of Test Station

Application: Military AC/DC Power Supplies

Features:

Manual (Touchscreen) and Automatic Operation

FineSoft on LabWindows CVI platform

3 Phase Motor Driven Transformer and Power Meter







Close-Up showing Touchscreen Monitor for easy Manual Operation



3 Phase 400 Hz Motor Driven Transformer

Side View with Side Door Open showing Bus Bars, Control Relays, Resistive Loads Communications and Relay De-Bounce Cards easy access for service and maintenance



ESS, Burn-In and Vibration Monitoring



Front view of ESS, Burn-In and Vibration Monitoring System

Application: ESS, Burn-In, and Vibration Monitoring System



Features: 12 Units at a time

FineTest Monitoring Software



FineTest Monitoring Software for 12 Units



Close-Up Opening Slide Out Unit



Slide Out Shelves for Easy Service



ESS, Burn-In and Vibration Monitoring continued...



Hinged ESS System Control Panel with Dual DC Input Voltage Monitors and Two Chamber Temperature Alarm Circuits



ESS UUT Interface for 2 Units with

Dual Voltage and Current Monitors, individually controlled DC Input On/Off,

Lighted Circuit Breaker and Output Load Pop-Out Fuse





Rear System Interface Panel Close-Up showing

12 Unit Connections for Test Cables

from Chamber to System



Rear View showing

12 Thermally Rated and Color Coded

UUT Test Cables from Chamber to System



Acceptance Test and Training



Simulator IO Racks



Front view of Simulator IO Racks #1 and #2

Application: Design Verification Test

Features: Drop-Down Virginia Panel front panel interface

Multiple connections for UUT Simulation/Stimulus

Build to Print





Front Panel Interface with VPC and High Power



Drop-Down Front Panel for easy service/repair



Close-Up of DC Bus Bars



Rear View showing clean wiring





Front view of Tester

Application: Military AC/DC & DC/DC Power Supply/Sub-Assembly Production Test

Features: JTAG Programming and EEPROM Programming

RS485 Communications, Integrated Thermal Hood/Chamber

FineSoft on NI LabWindows CVI & TestStand platform

Turn-key Multiple Systems including:

ATE, Interface Test Adapters (ITAs), and Test Program Software (TPS)







Duplicate Tester 6 Acceptance Test and Training

Front view of Tester 4



Power Supply Testers


continued...






ITA with hookup for Thermal Hood on top where the UUT is plugged in

Duplicate Tester with ITA installed



ITA with the Top Cover open and front panel removed to show wiring






ITA for multiple output supply with Top Cover and Side Panels open to show wiring and ease of maintenance



Rear view of duplicate ITAs with alternate Thermal Hood hookups



Front view of duplicate ITAs with front panels removed to show wiring

System Self-Test ITA



Self-Test ITA with cover open to show wiring



Front view of Self-Test ITA



Connector side of Self-Test ITA



Power Supply Tester



Front view of Tester

Application: Military Power Supplies Production Test

Features: FineSoft on NI LabVIEW and TestStand platforms

Integrated Hi-Pot Testing

DC Interface Unit with High Power Programmable Frequency

AC Insertion to test UUT AC Rejection





Front view of Tester with Interface Test Adapter installed



Front top view of Tester showing DC Interface box with sliding rails



Front view of Tester showing Drop-Down Virginia Panel Interface for easy troubleshooting/repair/maintenance



Environmental Stress Screening



Application: Military Power Supplies

Environmental Stress Screening with Monitoring

Features:

FineTest Monitoring Software

Thermal Chamber integration

FineSoft on LabWindows CVI platform







Close-Up of Cable Connections on Rear Panel of System

Rear view of System showing

Color-Coded Temperautre Rated Cables

that connect the System to the

UUTs inside the Thermal Chamber




Environmental Stress Screening continued...



Side view with Cabinet Side Door Open showing easy access to Communication Boards, Thermocouple/Temperature Monitor, 400Hz Input AC Voltage Monitors, AC Cycling Relays





Close-Up of 3 Dual Port

Digital Communication Boards



Close-Up of 6 Relays to switch

AC Input Voltage On/Off

to the UUTs for AC Cycling Tests



Close-Up of Thermocouple/Temperature Monitor to record temperature inside thermal chamber and disconnect Input Power to the UUTs if out of limits



Close-Up of 3 Phase 400Hz

AC Input Voltage Monitor
to immediately disconnect
Input Power to the UUTs
if the Input Voltage is out of limits





Full front view of Tester

Application: Military Power Supplies

Engineering & Production Test



Features:

Virginia Panel front panel interface

FineSoft on NI LabVIEW and TestStand platform




Tester during Acceptance Test and Training



Front View of Interface Test Adapter




Side View




Rear View



Adapter Opens to allow easy access to wiring



Front View of ITA with Cover Removed allows access to test points with clips for Scope and DMM Probes



Close-Up clips for Scope Probes





Front view of Tester 4

Application: Military AC/DC and DC/DC Power Supplies

High Volume Production

Features: FineSoft on LabWindows CVI platform

Motor Driven Transformer
Tektronix TDS Oscilloscope





Front view of an ITA showing UUT Status Line LEDs



Duplicate Tester 2



Front view of roll-up ITA



ESS, Burn-In and Vibration Monitoring



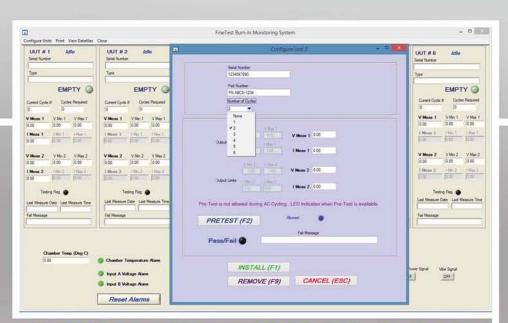
Front view of ESS, Burn-In and Vibration Monitoring System

Application: ESS, Burn-In, and Vibration Monitoring System



Features: 6 Units at a time

FineTest Monitoring Software



FineTest Monitoring Software with Unit Installation/Configuration



Close-Up Opening Slide Out Unit



Slide Out Shelves for Easy Service



ESS, Burn-In and Vibration Monitoring

continued...



ESS System Interface Unit with Dual 3Phase 400Hz AC Input Monitors and Two Chamber Temperature Alarm Circuits



ESS UUT Interface Unit with Dual Voltage and Current Monitors
and individually controlled AC Input On/Off
with Circuit Breaker and Indicators





Rear System Interface Panel Close-Up showing
Thermocouple Connections, AC Input Power Connections,
6 Unit Connections for Test Cables from Chamber to System,
Cable Hooks for Test Cables



Rear View with Door Open showing

Cable Arms for Each Pull-Out Box

6 Unit Test Cables from Chamber to System



Rear View of System





Duplicate Tester #3

Application: Military Power Supplies

Engineering & Production Test


FineTest
www.finetest.com

Features: Virginia Panel front panel interface

FineSoft on Agilent VEE platform



Tester #1



Tester #2 Acceptance Test and Training



Tester #3 Acceptance Test and Training





Front view of Tester 2

Application: Military AC/DC Power Supplies Production Test

Features: Virginia Panel front panel interface

Kikusui Electronic Loads

FineSoft on LabWindows CVI platform





Tester 1 and 2 on the Production Floor





Front view of Tester # 2

Application: AC/DC Power Supplies

DC/DC Power Supplies

Production Test

Features: FineSoft on LabWindows CVI platform

Finesoft on HP Basic platform

FineTest PAD Command





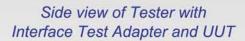


Tester #1 Installation and Training

Front view of Tester # 1 on the production floor







Application: Military: DC/DC Power Supplies

Production Test

Features: FineSoft on LabView platform

FineSoft on TestStand platform

Side-mount Computer and Monitor Arm



Front view of Tester with Interface Test Adapter and UUT





Front view of Tester

Application: AC/DC and DC/DC Power Supplies

Features: All High Frequency Matrix

Timer/Counter and Function Generator

Engineering Quick Connect front panel interface

FineSoft on LabWindows DOS platform



MILITARY & AEROSPACE TEST SYSTEMS



Front view of Tester on the production floor

Application: Satellite DC/DC Power Supplies

Production Test

Features: Virginia Panel front panel interface

FineSoft on LabWindows CVI platform

Integrated with Production Line





MILITARY & AEROSPACE TEST SYSTEMS

Front view of Tester

Application: Military AC/DC and DC/DC Power Supplies

Calibration, Repair and Test Depot

Features: FineSoft on LabWindows CVI

Finesoft on HP Basic platform

FineTest PAD Command

Engineering Quick Connect front panel interface

8 1/2 digit Multimeter































FineTest Production Floor

FineTest Building at 1 Industry Drive



www.finetest.com



FineTest 1 Industry Drive, Palm Coast, FL 32137 Tel: (386) 446-0463 Fax: (386) 446-0465 email: sales@finetest.com